

Title: Registration for Cadence Online Support

Product: Allegro Tools

Summary: How to create a new account for Cadence

Online Support.

Author/Date: Marco Waller / 23.11.2009 Update/Date: Pascal Willems / 17.12.2013

### **Table of Contents**

1	Wha	at is Cadence Online Support?	2
		ate a new Cadence Online Support Account	
		License File	
	2.2	Registration for Cadence Online Support	3



# 1 What is Cadence Online Support?

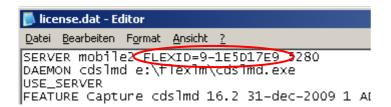
Cadence Online Support is an online-database from Cadence. You can find a lot of informations concerning your bought products, for example application notes, helps. Only Customers with a valid maintenance have access to this service.

## 2 Create a new Cadence Online Support Account

This chapter describes how you create your own Cadence Online Support Account.

### 2.1 License File

You can open your license.dat – File with the Notepad. The Host-ID is always located on the following position:



Depending on your License-system your number has following form:

USB-Dongle: 9-.....Parallel-Port Dongle: 8-....

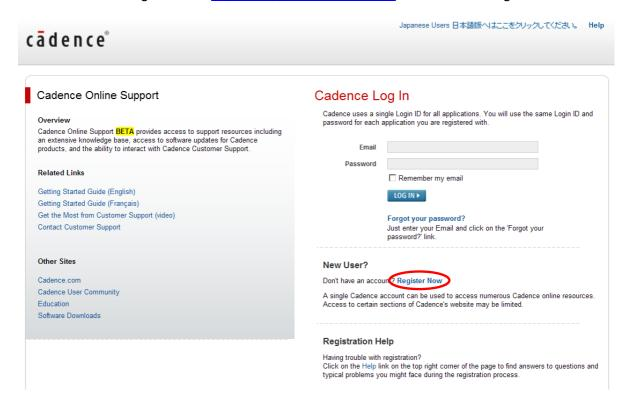
MAC-Address: FF-FF-FF-FF

You need your Host-ID for registration.

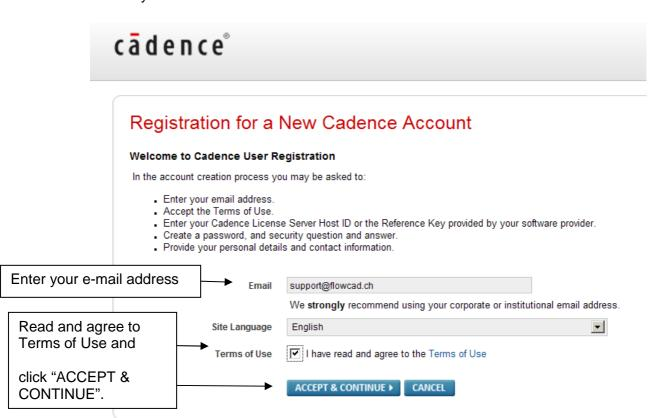


## 2.2 Registration for Cadence Online Support

Please visit following website: <a href="https://support.cadence.com">https://support.cadence.com</a> and choose "Register now".



1. Enter your email address:





#### 2. Enter Your Host-ID

Depending on your License-system your number has following form:

USB-Dongle: 9-.....,Parallel-Port Dongle: 8-....,

- MAC-Addresse: FF-FF-FF-FF

C	ā	d	e	n	C	e°
---	---	---	---	---	---	----

Cadence Online Support Information					
Enter your Cadence License Server Host ID. If a Reference Key has been provided by your software provider, you may use that instead.					
● Host ID [What's this?]	9-				
C Reference Key					
	4 PREVIOUS SUBMIT CANCEL				

#### 3. Register your account

Check your email now. Use the information provided to continue registration process of your online support account.

- If you do not receive an email from Cadence within a few minutes following "Register Now", check and configure your spam filter to accept messages from "cadence.com".
- Use your email ID and the one time password provided in the email sent to you by Cadence, to login to Cadence Support website for the first time.



## **Email Validation**

An email has been sent to Your e-mail address with your new Cadence account information. Please click on the link in the email to complete the registration process.

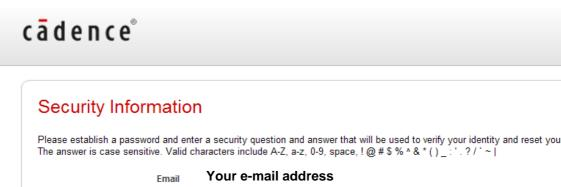
Thank You

Back to Login



### 4. Enter Security Information

After login you have to change the password and enter a Security Question and answer (used for forgot password). When you have finished, click SAVE.

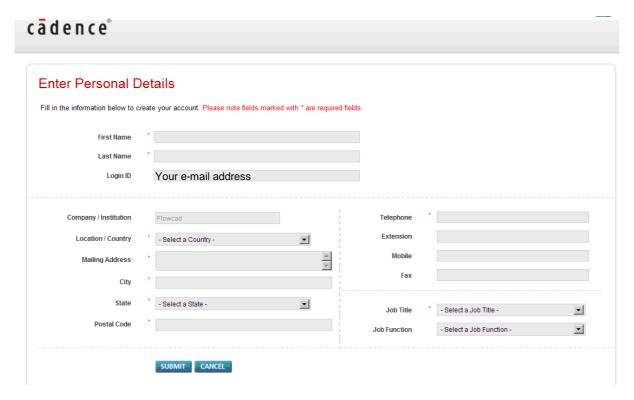


Please establish a password and enter a security question and answer that will be used to verify your identity and reset your The answer is case sensitive. Valid characters include A-Z, a-z, 0-9, space, ! @ # \$ % ^ & * ( ) _ : ' . ? / ` ~				
Email	Your e-mail address			
Password				
	Password Rules			
Re-enter Password				
Security Question				
Answer				
	Note that the answer is case sensitive			
	SAVE CANCEL			



#### 5. Enter Personal Details

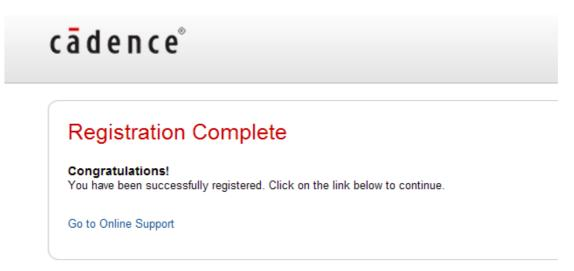
Enter your Name, your Address and your Job Information.



When you finished filling in all required fields, click SUBMIT.

6. Registration Complete

After successful registration, you'll get following message:





### For more information please contact FlowCAD:

Switzerland	Germany	Poland
+41 (0)56 485 91 91	+49(89) 4563-7770	+48 (58) 732 74 77
support@FlowCAD.ch.	support@FlowCad.de	support@FlowCAD.pl